DATA SHEET Specifications & Performance

Certified Quality







Quality System
ISO9001 Certified



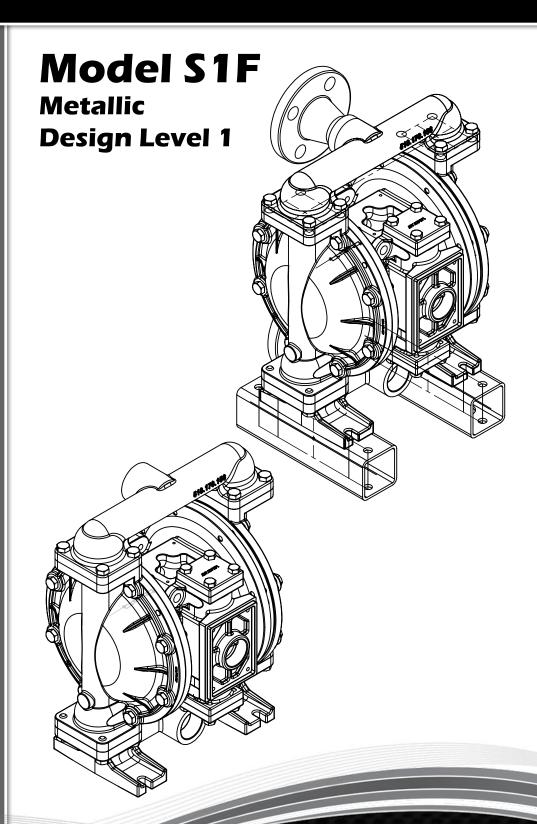
Environmental Management System ISO14001 Certified



Warren Rupp, Inc. A Unit of IDEX Corporation 800 N. Main St., Mansfield, Ohio 44902 USA Telephone 419.524.8388 Fax 419.522.7867 WWW.SANDPIPERPUMP.COM

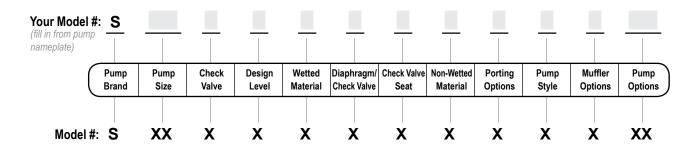


© Copyright 2014 Warren Rupp, Inc. All rights reserved





Explanation of Pump Nomenclature



Pump Brand

S SANDPIPER®

Pump Size

1F 1'

Check Valve Type

B Ball

Design Level

1 Design Level

Wetted Material

- A Aluminum
- I Cast Iron
- S Stainless Steel
- H Alloy C
- X Unpainted Aluminum

Diaphragm/Check Valve Materials

- 1 Santoprene/Santoprene
- 2 PTFE Santoprene/PTFE
- B Nitrile/Nitrile
- C FKM/PTFE
- EPDM/Santoprene
- G PTFE-Neoprene/PTFE
- N Neoprene/Neoprene
- Z One-Piece Bonded/PTFE

Check Valve Seat

- A Aluminum
- C Carbon Steel
- S Stainless Steel
- T PTFE
- **W** UHMW

Non-Wetted Material Options

- A Painted Aluminum
- I Cast Iron
- Y Painted Aluminum with Stainless Steel Hardware
- Z Cast Iron with Stainless Steel Hardware

Porting Options

- N NPT Threads
- B BSP (Tapered) Threads
- R Raised Face 150# Threaded ANSI Flange
- W Welded Raised Face 150# ANSI Flanged Manifolds

Pump Style

S Standard

Muffler Options

- 0 None
- 1 Sound Dampening Muffler
- 2 Mesh Muffler
- 3 High temperature Air Valve w/Encapsulated Muffler
- 4 High temperature Air Valve w/Sound
- Dampening Muffler

 High temperature Air
 Valve w/Mesh Muffler
- 6 Metal Muffler
- Metal Muffler with Grounding Cable

Pump Options

00. None

P0. 10.30VDC Pulse Output Kit

P1. Intrinsically-Safe 5.30VDC, 110/120VAC 220/240 VAC Pulse Output Kit

- **P2.** 110/120 or 220/240VAC Pulse Output Kit
- E0. Solenoid Kit with 24VDC Coil
- ▲ E1. Solenoid Kit with 24VDC Explosion-Proof Coil
 - E2. Solenoid Kit with 24VAC/12VDC Coil
- △ E3. Solenoid Kit with 12VDC Explosion-Proof Coil
 - E4. Solenoid Kit with 110VAC Coil
- E5. Solenoid Kit with 110VAC Explosion-Proof Coil
 - E6. Solenoid Kit with 220VAC Coil

 F7. Solenoid Kit with 220VAC
- ▲ E7. Solenoid Kit with 220VAC Explosion-Proof Coil
- E8. Solenoid Kit with 110VAC, 50 Hz Explosion-Proof Coil
- ▲ E9. Solenoid Kit with 230VAC, 50 Hz Explosion-Proof Coil
 - SP. Stroke Indicator Pins
- ◆ A1. Solenoid Kit with 12 VDC
- ATEX Compliant Coil

 A2. Solenoid Kit with 24 VDC

 ATEX Compliant Coil
- A3. Solenoid Kit with 110/120 VAC 50/60 Hz ATEX Compliant Coil
- ◆ A4. Solenoid Kit with 220/240 VAC 50/60 Hz ATEX Compliant Coil

Your Serial #: (fill in from pump nameplate)

ATEX Detail



II 1G c T5 II 3/1 G c T5 II 1D c T100°C I M1 c

I M2 c

Models equipped with Wetted Options I, S or H, Non-Wetted Options I or Z Pump Options 6 or 7, and Kit Option 0.

Note: See ATEX Explanation of EC-Type Certificate

II 2G c T5 II 3/2 G c T5 II 2D c T100°C Models equipped with Wetted Options A, I, S, or H, Non-Wetted Options A, I,Y, or Z, Pump Options 6 or 7, and Kit Option 0.

Note: See page 19 for ATEX Explanation of Type Examination

(3)



II 2G EEx m c II T5 II 3/2 2G EEx m c II T5 II 2D c IP65 T100°C



Note: Pumps ordered with the options listed in (1) to the left are ATEX compliant when ordered with kit option A1, A2, A3, or A4. Compressed Air Temperature Range: Maximum Ambient Temperature to plus 50°C.

*Note: See page 16 for Special Conditions For Safe Use.



II 2G Ex ia c IIC T5 II 3/2 G Ex ia c IIC T5

II 2D Ex c ia 20 IP67 T100°C



Note: Pumps ordered with the options listed in (1) to the left are ATEX compliant when ordered with kit option P1.

Special condition for safe use:

Conductive polypropylene, conductive acetal, or conductive PVDF pumps are not to be installed in applications where the pumps may be subjected to oil, greases and hydraulic liquids.

Certificate





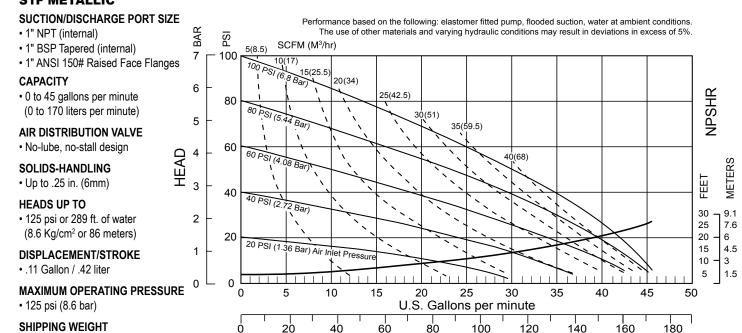




Note: Pump models equipped with these explosion-proof solenoid kit options E1, E3, E5, E7, E8 or E9, are certified and approved by the above agencies. They are <u>NOT</u> ATEX compliant.



Performance



40

Materials

Aluminum 28 lbs. (13kg)

· Cast Iron 46 lbs. (21kg)

· Stainless Steel 43 lbs. (20kg)

Material Profile:		Operating Temperatures:	
CAUTION! Operating temperature limitations are as follows:		Min.	
Conductive Acetal: Tough, impact resistant, ductile. Good abrasion resistance and low friction surface. Generally inert, with good chemical resistance except for strong acids and oxidizing agents.	190°F 88°C	-20°F -29°C	
EPDM: Shows very good water and chemical resistance. Has poor resistance to oils and solvents, but is fair in ketones and alcohols.	280°F 138°C	-40°F -40°C	
FKM: (Fluorocarbon) Shows good resistance to a wide range of oils and solvents; especially all aliphatic, aromatic and halogenated hydrocarbons, acids, animal and vegetable oils. Hot water or hot aqueous solutions (over 70°F(21°C)) will attack FKM.	350°F 177°C	-40°F -40°C	
Hytrel®: Good on acids, bases, amines and glycols at room temperatures only.	220°F 104°C	-20°F -29°C	
Neoprene: All purpose. Resistance to vegetable oils. Generally not affected by moderate chemicals, fats, greases and many oils and solvents. Generally attacked by strong oxidizing acids, ketones, esters and nitro hydrocarbons and chlorinated aromatic hydrocarbons.		-10°F -23°C	
Nitrile: General purpose, oil-resistant. Shows good solvent, oil, water and hydraulic fluid resistance. Should not be used with highly polar solvents like acetone and MEK, ozone, chlorinated hydrocarbons and nitro hydrocarbons.	190°F 88°C	-10°F -23°C	
Nylon: 6/6 High strength and toughness over a wide temperature range. Moderate to good resistance to fuels, oils and chemicals.	180°F 82°C	32°F 0°C	

resistance to most solvents and oils.	66°C	0°C
Virgin PTFE: (PFA/TFE) Chemically inert, virtually impervious. Very few chemicals are known to chemically react with PTFE; molten alkali metals, turbulent liquid or gaseous fluorine and a few fluoro-chemicals such as chlorine trifluoride or oxygen difluoride which readily liberate free fluorine at elevated temperatures.	220°F 104°C	-35°F -37°C
Maximum and Minimum Temperatures are the limits for which these ma Temperatures coupled with pressure affect the longevity of diaphragm p Maximum life should not be expected at the extreme limits of the tempe	итр сотро	nents.
Motolo		

120

Polypropylene: A thermoplastic polymer. Moderate tensile

and flex strength. Resists stong acids and alkali. Attacked by

chlorine, fuming nitric acid and other strong oxidizing agents. PVDF: (Polyvinylidene Fluoride) A durable fluoroplastic with

excellent chemical resistance. Excellent for UV applications.

Santoprene®: Injection molded thermoplastic elastomer with

no fabric layer. Long mechanical flex life. Excellent abrasion

UHMW PE: A thermoplastic that is highly resistant to a broad

range of chemicals. Exhibits outstanding abrasion and impact

resistance, along with environmental stress-cracking resistance. **Urethane:** Shows good resistance to abrasives. Has poor

High tensile strength and impact resistance.

Liters per minute

CAPACITY

Metals:

resistance.

Alloy C: Equal to ASTM494 CW-12M-1 specification for nickel and nickel alloy.

Stainless Steel: Equal to or exceeding ASTM specification A743 CF-8M for corrosion resistant iron chromium, iron chromium nickel and nickel based alloy castings for general applications. Commonly referred to as 316 Stainless Steel in the pump industry.

For specific applications, always consult the Chemical Resistance Chart.

Ambient temperature range: -20°C to +40°C

-20°C to +80°C for models rated as category 1 equipment Process temperature range: -20°C to +100°C for models rated as category 2 equipment

In addition, the ambient temperature range and the process temperature range do not exceed the operating temperature range of the applied non-metallic parts as listed in the manuals of the pumps.



180°F

82°C

250°F

121°C

275°F

135°C

180°F

82°C

150°F

32°F

0°C

0°F -18°C

-40°F

-40°C

-35°F

-37°C

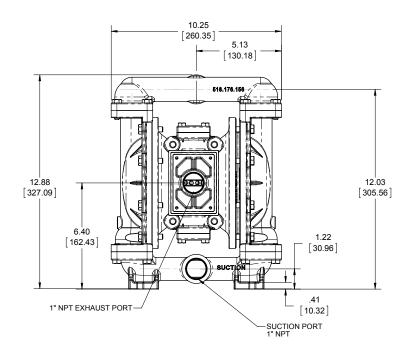
32°F

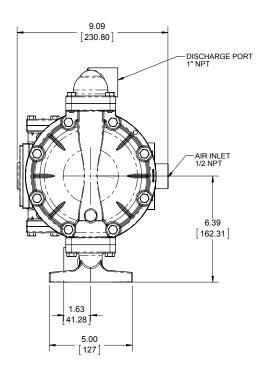
Dimensional Drawings

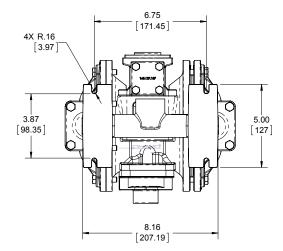
S1F Metallic - NPT

Dimensions in inches (mm dimensions in brackets). Dimensional Tolerance:±1/8" (± 3mm)

The dimensions on this drawing are for reference only. A certified drawing can be requested if physical dimensions are needed.

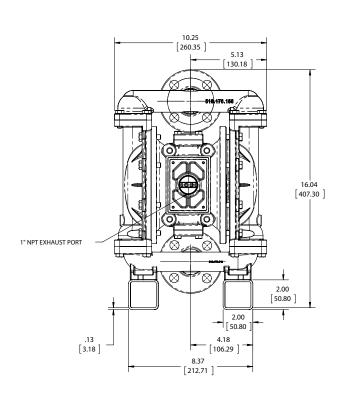


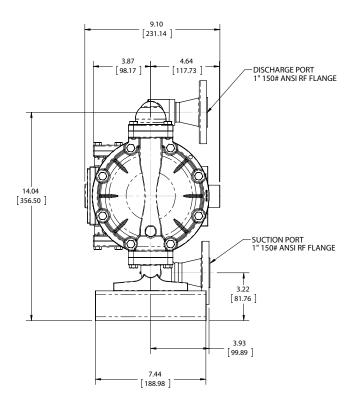


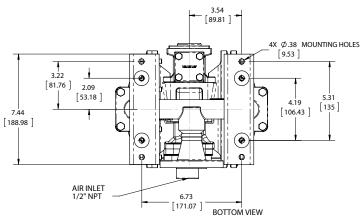


Dimensional Drawings

S1F Metallic - ANSI FlangeDimensions in inches (mm dimensions in brackets). Dimensional Tolerance:±1/8" (± 3mm)
The dimensions on this drawing are for reference only. A certified drawing can be requested if physical dimensions are needed.







Written Warranty

5 - YEAR Limited Product Warranty

Quality System ISO9001 Certified • Environmental Management Systems ISO14001 Certified

Warren Rupp, Inc. ("Warren Rupp") warrants to the original end-use purchaser that no product sold by Warren Rupp that bears a Warren Rupp brand shall fail under normal use and service due to a defect in material or workmanship within five years from the date of shipment from Warren Rupp's factory. Warren Rupp brands include SANDPIPER®, MARATHON®, PortaPump®, SludgeMaster™ and Tranquilizer®.

~ See complete warranty at www. sandpiperpump.com/About/guaranteesandwarranties.html ~

WARREN RUPP®

Declaration of Conformity

Manufacturer: Warren Rupp, Inc.®, 800 N. Main Street, P.O. Box 1568, Mansfield, Ohio, 44901-1568 USA

Certifies that Air-Operated Double Diaphragm Pump Series: HDB, HDF, M Non-Metallic, S Non-Metallic, M Metallic, S Metallic, T Series, G Series, U Series, EH and SH High Pressure, RS Series, W Series, SMA and SPA Submersibles, and Tranquilizer Surge Suppressors comply with the European Community Directive 2006/42/EC on Machinery, according to Annex VIII. This product has used Harmonized Standard EN 809, Pumps and Pump Units for Liquids - Common Safety Requirements, to verify conformance.

Signature of authorized person

Signature of authorized person

David Roseberry

Printed name of authorized person

Revision Level: E

October 20, 2005

Date of issue

Engineering Manager

Title

May 27, 2010

Date of revision





WARREN RUPP, INC.º

EC Declaration of Conformity

In accordance with ATEX Directive 94/9/EC, Equipment intended for use in potentially explosive environments.

Manufacturer: Warren Rupp, Inc.®, A Unit of IDEX Corportion 800 North Main Street, P.O. Box 1568, Mansfield, OH 44901-1568 USA

EN 60079-25: 2004

For pumps equipped with Pulse Output ATEX Option KEMA Quality B.V. (0344)

AODD Pumps and Surge Suppressors

For Type Examination Designations

AODD (Air-Operated Double Diaphragm) Pumps

EC Type Examination Certificate No. Pumps: KEMA 09ATEX0071 X

KEMA Quality B.V. Utrechtseweg 310

6812 AR Arnhem, The Netherlands

EN13463-1: 2001, EN13463-5: 2003





Tranquilizer®



DATE/APPROVAL/TITLE: 27 MAY 2010

David Roseberry, Engineering Manager

ATEX Summary of Markings

Туре	Marking			Listed In	Non-Conductive Fluids
Pump types, S1F, S15, S20, and S30 provided with the pulse output option		II 2 G Ex ia c IIC T5 II 3/2 G Ex ia c IIC T5 II 2 D Ex c iaD 20 IP67 T100°C	KEMA 09ATEX0071 X CE 0344	KEMA 09ATEX0071 X KEMA 09ATEX0071 X KEMA 09ATEX0071 X	No Yes Yes
Pump types, S1F, S15, S20, and S30 provided with the integral solenoid option		II 2 G EEx m c II T5 II 3/2 G EEx m c II T5 II 2 D c IP65 T100°C	KEMA 09ATEX0071 X CE 0344	KEMA 09ATEX0071 X KEMA 09ATEX0071 X KEMA 09ATEX0071 X	No Yes Yes
Pump types, HDB1½, HDB40, HDB2, HDB50, HDB3, HDF1, HDF25, HDF2, HDF3M, PB½, S05, S1F, S15, S20, S30, SB1, SB25, ST1½, ST40, G15, G20, and G30, without the above listed options, no aluminum parts	⟨£x⟩	II 1 G c T5 II 3/1 G c T5 II 1 D c T100°C I M1 c I M2 c	KEMA 09ATEX0071 X KEMA 09ATEX0072 X CE 0344	KEMA 09ATEX0071 X KEMA 09ATEX0071 X KEMA 09ATEX0071 X KEMA 09ATEX0071 X KEMA 09ATEX0072 X	No Yes Yes No Yes
Pump types, DMF2, DMF3, HDB1½, HDB40, HDB2, HDB50, HDB3, HDF1, HDF25, HDF2, HDF3M, PB¼, S05, S1F, S15, S20, S30, SB1, SB25, SE½, ST1, ST25, ST1½, ST40, U1F, G05, G1F, G15, G20, and G30		II 2 G c T5 II 3/2 G c T5 II 2 D c T100°C	KEMA 09ATEX0072 X CE	KEMA 09ATEX0072 X KEMA 09ATEX0072 X KEMA 09ATEX0072 X	No Yes Yes
Surge Suppressors all types		II 2 G T5 II 3/2 G T5 II 2 D T100°C	KEMA 09ATEX0073 CE	KEMA 09ATEX0073 KEMA 09ATEX0073 KEMA 09ATEX0073	No Yes Yes

EC Type Certificate No. Pumps: KEMA 09ATEX0071 X Type Certificate No. Pumps: KEMA 09ATEX0072 X Type Certificate No. Suppressors: KEMA 09ATEX0073